UNITED STATES SECURITIES AND EXCHANGE COMMISSION

WASHINGTON, D.C. 20549

		_	_	
	I) N	\ /	u	
n.,	K I'	v	Λ-	. 12

CURRENT REPORT
Pursuant to Section 13 or 15(d)
of the Securities Exchange Act of 1934

Date of Report (Date of earliest event reported): February 22, 2021

VIATRIS INC.

(Exact name of registrant as specified in its charter)

Delaware (State or Other Jurisdiction of Incorporation) 001-39695 (Commission File Number) 83-4364296 (I.R.S. Employer Identification No.)

1000 Mylan Boulevard, Canonsburg, Pennsylvania, 15317
(Address of Principal Executive Offices)

of the
5 of
with
)

Item 2.02 Results of Operations and Financial Condition.

As previously disclosed, Viatris Inc. ("Viatris") will host a conference call and live webcast today, February 22, 2021, at 8 a.m. ET to discuss 2021 financial guidance. A copy of the presentation to be made during the call/webcast, which includes preliminary estimated 2020 measures, is attached hereto as Exhibit 99.1 and is incorporated herein by reference.

Item 7.01 Regulation FD Disclosure.

On February 22, 2021, Viatris issued a press release announcing 2021 financial guidance. A copy of the press release is attached hereto as Exhibit 99.2 and is incorporated herein by reference.

The information in Items 2.02 and 7.01 (including Exhibits 99.1 and 99.2) shall not be deemed to be "filed" for purposes of Section 18 of the Securities Exchange Act of 1934, as amended (the "Exchange Act"), or otherwise subject to the liability of that section, and shall not be incorporated by reference into any registration statement or other document filed under the Securities Act of 1933, as amended, or the Exchange Act, except as shall be expressly set forth by specific reference in such filing.

Item 9.01
Financial Statements and Exhibits.

(d) Exhibits
Exhibit No.
Description

99.1
2021 Guidance Presentation, dated February 22, 2021.

99.2
Press release announcing 2021 financial guidance, dated February 22, 2021.

Cover Page Interactive Data File - the cover page XBRL tags are embedded within the Inline XBRL document.

104


SIGNATURE

Pursuant to the requirements of the Securities Exchange Act of 1934, the registrant has duly caused this report to be signed on its behalf by the undersigned hereunto duly authorized.

VIATRIS INC.

Date: February 22, 2021 By: /s/ Sanjeev Naru

By: /s/ Sanjeev Narula
Sanjeev Narula
Chief Financial Officer



Forward Looking Statements

This presentation contains "forward-looking statements." These statements are made pursuant to the safe harbor provisions of the Private Securities Litigation Reform Act of 1995. Such forward-looking statements may include, without limitation, statements with respect to 2021 financial guidance, diversity of and included and poliphelia, strength and sustainability of cash flow, rapid deleweraging and commitment to investment grade credit rating, achievement of synergies, initiating a divided and expected dividend amounts, executing on global restructuring program, 2021 being a trough year in terms of revenue, adjusted EBITDA and free cash flow, de-risked business profile. COVIDI impacts, control of the region of the private provided and provided pro



his document contains proprietary information of Viatris Inc. Unauthorized use, duplication, dissemination or disclosure to third parties is strictly prohibited

Key References and U.S. GAAP Measures

The measures described herein are calculated as indicated, are reflected as approximations and/or with rounding, and do not reflect final actual results or pro forma results in accordance with ASC 805 or Article 11 of Regulation S-X. Such measures also do not reflect the effect of any purchase accounting adjustments, including but not limited to the elimination of intercompany sales and the fair value of assets and liabilities.

Viatris has not yet finalized or published its financial results for the year ended December 31, 2020. Estimated results are subject to change and actual results may differ materially from the preliminary estimates provided in this presentation. See also slide 2, "Forward Looking Statements". In addition, adjusted EBITDA is a non-GAAP measure, see slide 5.

"2020 Combined Preliminary Estimate": With respect to revenue, refers to the sum of Viatris' preliminary estimates for 2020 Viatris revenue plus Upjohn Business revenue for the period from January 1, 2020 through November 15, 2020 (i.e., the 2020 period prior to the closing of the Combination). With respect to adjusted EBITDA, refers to the sum of Viatris' preliminary estimates for (1) Viatris GAAP net earnings (loss) adjusted for depreciation and amortization, restructuring, acquisition related and other special items and interest, tax, litigation, stock-based compensation and other expenses and (2) the Upjohn Business adjusted EBITDA for the period from January 1, 2020 through November 15, 2020 (i.e., the 2020 period prior to the closing of the Combination).

"2020 Combined Preliminary Adjusted Estimate": Refers to the 2020 Viatris + Pre-Combination Upjohn Combined Preliminary Estimate adjusted for certain items including required product divestitures in connection with the Combination, sales to Pfizer for pharmaceutical products provided under its U.S. healthcare plan and the unwinding of the Mylan/Pfizer Japan collaboration.

"Combined Q3 2020 YTD Actuals": Refers to the sum of the previously disclosed Mylan standalone results for the nine-months ended September 30, 2020 plus the standalone, carve-out results from the Upjohn Business for the nine months ended September 27, 2020 (i.e. prior to the closing of the Combination) as reported by Viatris on a Form 8-K/A dated January 29, 2021. See "GAAP/Non-GAAP Measures and Reconciliations" in the Appendix for a reconciliation of the combined adjusted EBITDA for the nine months ended September 30, 2020.



his document contains proprietary information of Viatris Inc. Unauthorized use, duplication, dissemination or disclosure to third parties is strictly prohibited.

Key References and U.S. GAAP Measures (continued)

As a result of the Combination and the integration of our portfolio across our regions, the Company expects to change its reportable segments from the historical Mylan segment presentation. (Mylan was the accounting acquiror in the Combination with the Upjohn Business and therefore the historical financial statements of Mylan for periods prior to the Combination are considered to be the historical financial statements of Viatris.) Viatris expects to provide financial information for reportable segments on a geographic basis, which is expected to include Developed Markets, Greater China, JANZ and Emerging Markets. Any segment-related information included in this presentation is based upon the company's preliminary expected determination, which will be finalized upon the filing of the company's Form 10-K for the year ended 12/31/2020.

"2021E" refers to current Viatris 2021 budget.

Certain U.S. GAAP Measures:

- Q3 2020 YTD Actual U.S. GAAP net earnings of \$2,327 million
- 2020 Preliminary Estimated U.S. GAAP (loss) for Viatris of \$(650) million*;
- 2021 U.S. GAAP Guidance
 - Net Loss \$(100): \$(300) million
 - Net Cash provided by Operating Activities: \$2,650 \$2,800 million
- 2021 U.S. GAAP Key Metrics Utilized for 2021 Guidance
 - Gross margin as a % of revenue: 31.0 33.0%
 - SG&A expenses as a % of revenue: 24.0 26.0%
 - R&D expenses as a % of revenue: 3.8 4.0%
 - Effective tax rate: 12.0 16.0%



*Includes the impact of purchase accounting and significant transaction related costs related to closing the Combination in the 4th quarter 2020 and includes other preliminary estimated amounts, e.g. tax, that may differ materially from actual results.

This document contains proprietary information of Viatris Inc. Unauthorized use, duplication, dissemination or disclosure to third parties is strictly prohibited.

4

Non-GAAP Financial Measures

See slide 4 for certain U.S. GAAP measures.

This presentation includes certain financial information that differs from what is reported under U.S. GAAP. These non-GAAP financial measures, including, but not limited to, adjusted EBITDA, leverage target, free cash flow, adjusted gross margin %, adjusted R&D % of total revenue, adjusted SG&A % of total revenue adjusted effective tax rate, 2021E EBITDA margin, est. gross debt/2020E EBITDA, TEV/2021E EBITDA and dividend payout ratio, are presented in order to supplement investors' and other readers' understanding and assessment of the financial performance of Viatris. References to free cash flow are U.S. GAAP net cash provided by operating activities less capital expenditures. The stated forward-looking non-GAAP financial measure of Viatris ≤ 2.5x sustained leverage target is based on the ratio of (i) targeted long-term average debt and (ii) targeted long-term Credit Agreement Adjusted EBITDA. However, the Company has not quantified future amounts to develop this target but has stated its goal to manage long-term average debt and adjusted earnings and adjusted EBITDA over time in order to generally maintain or reach the target. This target does not reflect Company guidance. For the quarter ended September 30, 2020, Mylan's Credit Agreement Adjusted EBITDA was based on the sum of (i) Mylan's adjusted EBITDA for the quarters ended December 31, 2019, March 31, 2020, June 30, 2020 and September 30, 2020 and (ii) certain adjustments permitted to be included in Credit Agreement Adjusted EBITDA as of September 30, 2020 pursuant to the revolving credit facility dated as of July 27, 2018 (as amended, supplemented or otherwise modified from time to time), among Mylan Inc., as borrower, the Company, as guarantor, certain affiliates and subsidiaries of the Company from time to time party thereto as guarantors, each lender from time to time party thereto and Bank of America, N.A., as administrative agent (the "Credit Agreement"). Viatris is party to a credit agreement, dated June 16, 2020, by and among Viatris, certain lenders and issuing banks from time-to-time party thereto and Bank of America, N.A., as administrative agent, that going forward will permit similar adjustments as the Credit Agreement to be included in Credit Agreement Adjusted EBITDA for Viatris. For the quarter ended September 30, 2020, Mylan calculated adjusted EBITDA as U.S. GAAP net earnings (loss) adjusted for clean energy investments pre-tax loss, income tax (benefit) provision, interest expense and depreciation and amortization (to get to EBITDA) and further adjusted for share-based compensation expense, litigation settlements and other contingencies, net and restructuring, acquisition related and other special items to get to adjusted EBITDA. Mylan was the accounting acquiror in the Combination and therefore the historical financial statements of Mylan for periods prior to the Combination are considered to be the historical financial statements of Viatris. However, future non-GAAP financial measures used by Viatris may not be directly comparable to the historical Mylan non-GAAP financial measures set forth above. Investors and other readers are encouraged to review the related U.S. GAAP financial measures and the reconciliations of the non-GAAP financial measures, if applicable, to their most directly comparable U.S. GAAP financial measures set forth in this presentation and the Appendix, and investors and other reasons should consider non-GAAP measures only as supplements to, not as substitutes for or as superior measures to, the measures of financial performance prepared in accordance with U.S. GAAP. See https://investor.viatris.com/financial-information/non-gaap-reconciliations for more information about non-GAAP financial measures.



his document contains proprietary information of Viatris Inc. Unauthorized use, duplication, dissemination or disclosure to third parties is strictly prohibited 2021 Viatris Inc. All Rights Reserved. VIATRIS and the Viatris Inc. on are trademarks of Mylan Inc. a Viatris company.

Strategic Rationale & Guidance Update

Strategic Rationale	2021 Guidance Update						
Transformative Global Scale	Integration and Restructuring on Track	 Launched Viatris without Business Interruption Executing on global restructuring program 					
Diverse and Differentiated Portfolio and Pipeline	Right Starting Point for 2021 & Beyond	 2021 trough year for Revenue, Adjusted EBITDA and Free Cash Flow Plan incorporates all known headwinds and tailwinds De-risked business profile through geographic and portfolio diversity, no major LOEs upcoming 					
Strong, Sustainable Cash Flow		Well positioned to improve Free Cash Flow					
Rapid deleveraging and commitment to investment grade	What Has Changed	 COVID impact on Revenue and Adjusted EBITDA guidance Delay in closing, significantly reduced initial cash position Accelerated restructuring and achievement of synergies from 4 to 3 years 					
Focus on execution with \$1B synergy target	Capital Deployment Priorities	 2021 dividend of 25% Free Cash Flow expected to be declared in May with first payment in June Maintain investment grade credit-rating; \$6.5B of debt paydown by 2023 Long-term leverage target ratio of ≤2.5x (No share repurchases until 2.5x target is met) 					
Dividend of ≥ 25% Free Cash Flow		Continue investment in our pipeline and product launches through robust governance for Global Healthcare Gateway®					

For non-GAAP measures, see slide 5.



This document contains proprietary information of Viatris Inc. Unauthorized use, duplication, dissemination or disclosure to third parties is strictly prohibited.

Commitment to Transparent Disclosures

Provided Feb 22nd

2020 Combined Preliminary Estimates for:

- · Revenue (Global and by Segment)
- · Adjusted EBITDA

2021 Financial Guidance

New Segments*



Developed Markets



Emerging Markets



JANZ



Greater China

porting

Revenue

- Brands
- Complex Generics & Biosimilars
- · Generics
- Top Products**

Segment Profitability

Revenue

- Brands
- Complex Generics & Biosimilars
- Generics
- Top Products**

Segment Profitability

Revenue

- Brands
- Complex Generics & Biosimilars
- Generics
- Top Products**

Segment Profitability

Revenue

- Brands
- Complex Generics & Biosimilars
- · Generics
- Top Products**

Segment Profitability

Segments are preliminary, see slide 4. For non-GAAP measures, see slide 5.

**Exception – the Company does not intend to disclose any products considered competitively sensitive.



This document contains proprietary information of Viatris Inc. Unauthorized use, duplication, dissemination or disclosure to third parties is strictly prohibited © 2021 Viatris Inc. All Rights Reserved, VIATRIS and the Viatris Logo are trademarks of Mylan Inc., a Viatris company.

2021 Segment Dynamics

Developed Markets								
Special Items	Headwinds	Tailwinds						
U.S. Perforomist LOE U.S. Rebate Adjustment	COVID Normalized Base Business Erosion of 3-4%	U.S. Yupelri Growth New Product Launches EU Aspen Thrombosis Biosimilars						

Emerging Markets								
Special Items	Headwinds	Tailwinds						
Remdesivir	Normalized Base Business Erosion ~2-3%	Biosimilars New Product Launches						

JANZ								
Special Items	Headwinds	Tailwinds						
Japan Lyrica LOE	COVID Normalized Base Business Erosion ~3-4%	Adalimumab 1st Bx Launch in Japan Authorized Generic Launches in Japan						

Greater China							
Special Items	Headwinds	Tailwinds					
 Volume Based Procurement (VBP) Expansion Universal Reimbursement Pricing 	Normalized Base Business Erosion ~Flat Excluding the Full Impact of VBP and URP Implementation	Growing Healthcare Consumerism Growth in Retail Channel by Leveraging Legacy Mylan Portfolio					

Segments are preliminary, see slide 4.



This document contains proprietary information of Viatris Inc. Unauthorized use, duplication, dissemination or disclosure to third parties is strictly prohibited

Integration and Restructuring Underway to Accelerate \$1B Cost Synergies

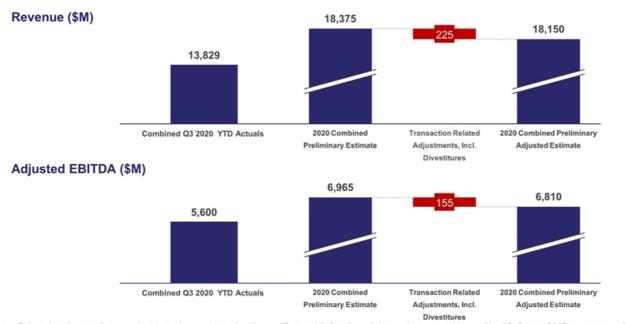
- Launched Viatris on November 16, 2020 with no business disruption
- Announced Significant Global Restructuring Program
 - · Up to 20% workforce reduction
 - Announced 5 manufacturing sites to be closed/divested
 - · Identified additional 8 manufacturing sites to be closed/divested
- Executing Synergies Focused on:
 - · Overlapping commercial infrastructure
 - · Support functions infrastructure
 - · COGS and procurement
 - · Standing up and leveraging centers of excellence
- Exiting TSAs and MSAs with Pfizer, via Multi-year Program

Accelerated Synergies from 4 to 3 Years, with ~\$500 million in 2021



This document contains proprietary information of Viatris Inc. Unauthorized use, duplication, dissemination or disclosure to third parties is strictly prohibited

2020 Combined Preliminary Adjusted Estimate



Estimated results are preliminary and subject to change and actual results may differ materially from the preliminary estimates provided - see slides 4-5. For non-GAAP measures, see slide 5.

This document contains proprietary information of Viatris Inc. Unauthorized use, duplication, dissemination or disclosure to third parties is strictly prohibited.

© 2021 Viatris Inc. All Rights Reserved. VIATRIS and the Viatris Logo are trademarks of Mylan Inc., a Viatris company.

2021 Financial Guidance Key Assumptions

- COVID Continues to be a Headwind, Assumes Gradual Recovery Beginning in 2H 2021
- Mid-single-digit Global Normalized Base Business Erosion
- China Universal Reimbursement Pricing (URP) Begins Q3 2021
- Accelerated Genericization of Lyrica Japan
- FX Based on Early January 2021 Rates
- ~\$500 million Synergy Realization
- No New Business Development Assumed
- ~\$1.5 billion Cash Costs to Achieve Synergies and Other One-Time Cash Costs



his document contains proprietary information of Viatris Inc. Unauthorized use, duplication, dissemination or disclosure to third parties is strictly prohibited 2021 Viatris Inc. All Rights Reserved. VIATRIS and the Viatris Inc. on are trademarks of Mylan Inc. a Viatris company.

2021 Financial Guidance

	Estimated Ranges	Midpoint
Revenue	\$17.2B - \$17.8B	\$17.5B
Adjusted EBITDA	\$6.0B - \$6.4B	\$6.2B
Free Cash Flow	\$2.0B - \$2.3B	\$2.15B ◆

Includes ~\$1.5B Cash Costs to Achieve Synergies and Other One-Time Cash Costs

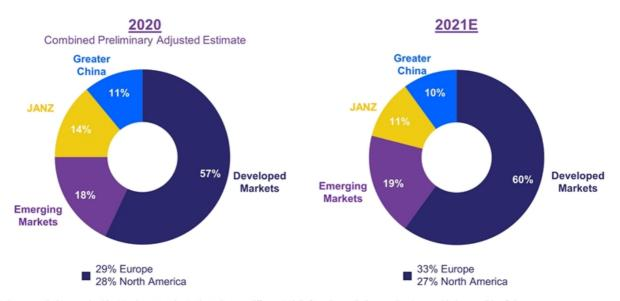
Key Metrics Utilized for 2021 Guidance						
Adjusted Gross Margin	58.0 - 59.0%					
Adjusted SG&A % of Total Revenue	20.5 - 21.5%					
Adjusted R&D % of Total Revenue	3.7 - 3.9%					
Net Cash Provided by Operating Activities	\$2.65B - \$2.80B					
Capital Expenditures	\$0.50B - \$0.65B					
Adjusted Effective Tax Rate	18.0 - 19.0%					
Shares Outstanding	1.209B - 1.213B					



For non-GAAP measures, see slide 5.

This document contains proprietary information of Viatris Inc. Unauthorized use, duplication, dissemination or disclosure to third parties is strictly prohibited in 2013 Proprietary Information (Viatris Inc. Unauthorized use, duplication, dissemination or disclosure to third parties is strictly prohibited in 2013 Proprietary Information (Viatris Inc. Unauthorized use, duplication, dissemination or disclosure to third parties is strictly prohibited in 2013 Proprietary (Viatris Inc. Unauthorized use, duplication, dissemination or disclosure to third parties is strictly prohibited in 2013 Proprietary (Viatris Inc. Unauthorized use, duplication, dissemination or disclosure to third parties is strictly prohibited in 2013 Proprietary (Viatris Inc. Unauthorized use, duplication, dissemination or disclosure to third parties is strictly prohibited in 2013 Proprietary (Viatris Inc. Unauthorized use, duplication, dissemination or disclosure to third parties is strictly prohibited in 2013 Proprietary (Viatris Inc. Unauthorized use, duplication, dissemination).

2021 Segment Revenue Expectations

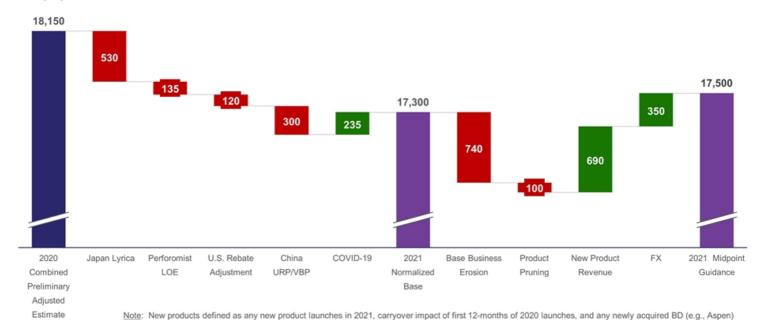


Estimated results are preliminary and subject to change and actual results may differ materially from the preliminary estimates provided - see slides 3-4. Segments are preliminary, see slide 4.

Percentages are provided on an estimated constant currency basis.



2021 Revenue Guidance Walk



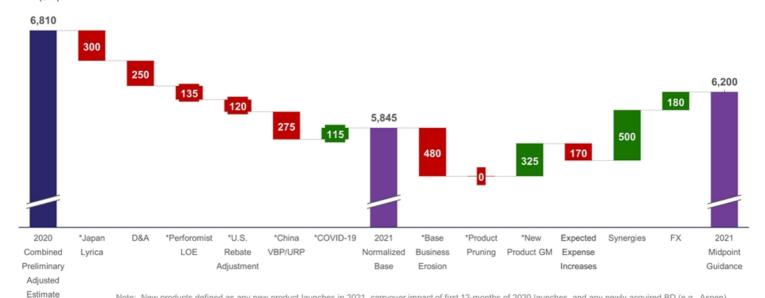
Note: New products defined as any new product launches in 2021, carryover impact of first 12-months of 2020 launches, and any newly acquired BD (e.g., Aspen) Estimated results are preliminary and subject to change and actual results may differ materially from the preliminary estimates provided - see slides 3-4.



This document contains proprietary information of Viatris Inc. Unauthorized use, duplication, dissemination or disclosure to third parties is strictly prohibited. © 2021 Viatris Inc. All Rights Reserved. VIATRIS and the Viatris Inc. as a Viatris company.

15

2021 Adjusted EBITDA Guidance Walk



Note: New products defined as any new product launches in 2021, carryover impact of first 12-months of 2020 launches, and any newly acquired BD (e.g., Aspen) Represents the YoY Gross Margin Impact

Estimated results are preliminary and subject to change and actual results may differ materially from the preliminary estimates provided - see slides 3-4. For non-GAAP measures, see slide 5



This document contains proprietary information of Viatris Inc. Unauthorized use, duplication, dissemination or disclosure to third parties is strictly prohibited.

16

2021 Free Cash Flow Guidance

(SM)	2021
2021 Adjusted EBITDA	\$6,000 - \$6,400
nterest Expense	~\$700
Tax	~\$875
Cash Costs to Achieve Synergies & Other One-Time Cash Costs	~\$1,500
Net Working Capital	~\$400
Capital Expenditures	~\$575
021 Free Cash Flow	\$2,000 - \$2,300

Commentary

- 2021 Cash Costs to Achieve Synergies & Other One-Time Cash Costs
 - · Cash Costs to Achieve Synergies
 - · Litigation & Settlements
 - · Integration Related Costs
 - · Other Restructuring Related Items
- · 2021 Expected Dividend Payment Framework
 - · Declared in May with payment in June
 - Payout based on midpoint of FCF guidance of \$2,150M
 - · Annualized dividend of ~\$540M or ~\$0.44 per share
 - Due to the timing of the initiation of the dividend we expect to make three payments in 2021 totaling \$400M

For non-GAAP measures, see slide 5



This document contains proprietary information of Viatris Inc. Unauthorized use, duplication, dissemination or disclosure to third parties is strictly prohibited.

Near-Term Execution Roadmap

2021 - 2023 Delever & Rebalance

Expected Performance

- · 2021 Trough Year
- · Realize \$1B Cost Synergies within 3 years
- Strong and Growing Free Cash Flow

Deliver on Commitments

- Dividend: Expect to initiate dividend in Q2 2021 and anticipate growing the dividend amount annually
- Debt Paydown: Debt repayment of ~\$6.5B through year end 2023

Maximize Unique Viatris Platform


- · Fully Integrate the Business
- · Continuing to Invest in Our Pipeline
- · Realize Full Potential of Pipeline Launches
- Leverage Enhanced Commercial Footprint
- Maximize Value from Our Global Healthcare Gateway®

Execution Transparency Accountability





This document contains proprietary information of Viatris Inc. Unauthorized use, duplication, dissemination or disclosure to third parties is strictly prohibited © 2021 Viatris Inc. All Rights Reserved, VIATRIS and the Viatris Logo are trademarks of Mytan Inc., a Viatris company.



VIATRIS Financial Profile

	Consum	er Health C	ompanies	Large Cap Pharma			VIATRIS	Spec Pharma / Generics Companies			
	P&G	Reckitt Benckiser	COLATEMBOOM	MERCK 6	& NOVARTIS	AMGEN	⊚ VIATRIS⁻	teva	hikma.	Perrigo	amneal
Market Cap (\$bn)	\$326	\$75	\$67	\$192	\$204	\$136	\$22	\$12	\$8	\$5	\$1
2021E EBITDA Margin ¹	28%	26%	27%	43%	36%	57%	35%	30%	28%	18%	24%
Est. Gross Debt / 2020E EBITDA ²	1.7x	3.5x	1.7x	1.3x	1.9x	2.2x	3.7x	5.3x	1.4x	4.2x	6.7x
Dividend Yield ³	1.7%	2.8%	2.2%	3.1%	3.8%	2.8%	~2.4%8	8	1.6%	2.0%	8
Dividend Payout Ratio ⁴	57%	50%	51%	59%	59%	40%	~25%	8	16%	47%	8
TEV / 2021E EBITDA5	~16x	~18x	~16x	~9x	~11x	~10x	~7x ⁹	~7x	~12x	~9x	~7x

^{*} For non-GAAP measures. Source: Company flings, Capital IQ.

1 Conservas EBITTOA estimate for calendar year 2021E, per Capital II Q as of 21/16/2021 Guidendry year, 2021E calendar year, 2021E evenue, Conservas estimates are not internal estimates. EBITTOA estimates as dijusted for reflect 2021E calendar year, 2021E year, 2021E



This document ontains proprietary information of Visits inc. Unauthorized use, duplication, dissenting on discourant or third parties is strictly prohibited.

Opportunity through Multiple Expansion to Deliver Shareholder Value

Implied VIATRIS Share Price1

Illustrative Adjusted EBITDA* (\$bn)

		\$6.0	\$6.2	\$6.4	\$6.6	\$6.8	\$7.0
llustrative Total Enterprise Value ² / Adjusted EBITDA*	7.5x	\$17	\$18	\$19	\$21	\$22	\$23
	8.5x	\$22	\$23	\$25	\$26	\$28	\$29
	9.5x	\$27	\$29	\$30	\$32	\$33	\$35
Illustrative Value² / Ad	10.5x	\$32	\$34	\$35	\$37	\$39	\$41
≣ >	11.5x	\$37	\$39	\$41	\$43	\$44	\$46

^{*} For non-GAAP measures, see slide 5.

Note: Share price rounded to nearest dollar.

1. Assumes debt of \$25.1bn, \$0.6bn cash balance and share count of 1.210bn.;

2. Total enterprise value calculated as market capitalization plus debt less cash and cash equivalents.;

3. Assumes share count of 1.210bn.



GAAP/Non-GAAP Measures and Metrics & Reconciliations



Management uses adjusted EBITDA, leverage target, free cash flow, adjusted gross margin %, adjusted R&D % of total revenue, adjusted SG&A % of total revenue and adjusted effective tax rate internally for forecasting, budgeting, measuring its operating performance, and/or incentive-based awards. Primarily due to acquisitions and other significant events which may impact comparability of our periodic operating results, Viatris believes that an evaluation of its ongoing operations (and comparisons of its current operations with historical and future operations) would be difficult if the disclosure of its financial results was limited to financial measures prepared only in accordance with U.S. GAAP. We believe that non-GAAP financial measures are useful supplemental information for our investors and when considered together with our U.S. GAAP financial measures and the reconciliation to the most directly comparable U.S. GAAP financial measure, provide a more complete understanding of the factors and trends affecting our operations. The financial performance of the Company is measured by senior management, in part, using adjusted metrics included herein, along with other performance metrics. In addition, the Company believes that including adjusted EBITDA is appropriate to provide additional information to investors to demonstrate the Company's ability to comply with financial debt covenants and assess the Company's ability to incur additional indebtedness. The Company also believes that adjusted EBITDA better focuses management on the Company's underlying operational results and true business performance and is used, in part, for management's incentive compensation. Also, set forth below, Viatris has provided reconciliations of certain non-GAAP financial measures to the most directly comparable U.S. GAAP financial measures. Investors and other readers are encouraged to review the related U.S. GAAP financial measures and the reconciliations of the non-GAAP measures to their most directly comparable U.S. GAAP measures set forth below, and investors and other readers should consider non-GAAP measures only as supplements to, not as substitutes for or as superior measures to, the measures of financial performance prepared in accordance with U.S. GAAP.



This document contains proprietary information of Vistris Inc. Unauthorized use, duplication, dissemination or disclosure to third parties is strictly prohibited © 2021 Vistris Inc., All Rights Reserved, VIATRIS and the Vistris Logo are trademarks of Mylan Inc., a Vistris company.

Net Earnings to Adjusted EBITDA

(Unaudited; in millions)

Nine Months Ended September 30, 2020

	Upjohn				
		Mylan	E	Business	Combined
U.S. GAAP net earnings		245.9		2,081.0	2,326.90
Add adjustments:					
Clean energy investments pre-tax loss		37.4		-	37.4
Income tax provision		46.4		269.0	315.4
Interest expense		353.4		224.0	577.4
Depreciation and amortization		1,263.0		237.0	1500.0
EBITDA	\$	1,946.1	\$	2,811.0	\$ 4,757.1
Add adjustments:					
Share-based compensation expense		49.8		50.0	99.8
Litigation settlements and other contingencies, net		36.5		59.0	95.5
Restructuring, acquisition related and other special items	_	606.6	_	41.0	647.6
Adjusted EBITDA	\$	2,639.0	\$	2,961.0	\$ 5,600.0



his document contains proprietary information of Viatris Inc. Unauthorized use, duplication, dissemination or disclosure to third parties is strictly prohibited 2021 Viatris Inc. All Rights Reserved, MATRIS and the Viatris I one are trademarks of Mylan Inc. a Viatris company

Reconciliation of Preliminary Estimated U.S. GAAP (loss) for Viatris to 2020 Combined Preliminary Estimate Adjusted EBITDA (Unaudited; in millions)

Below is a reconciliation of the preliminary estimated U.S. GAAP (loss) for Viatris to 2020 Combined Preliminary Estimate Adjusted EBITDA for the year ended December 31, 2020:

2020 F	Preliminary Estimated U.S. GAAP (loss) for Viatris (1)	\$	(650)
Plus:	Preliminary estimated Adjusted EBITDA for the Upjohn Business before acquisition (2)		3,300
	Preliminary estimated depreciation and amortization (3)		2,215
	Preliminary estimated restructuring, acquisition related and other special items		1,440
	Preliminary estimated interest, tax, litigation, stock-based compensation and other expenses	_	660

⁽¹⁾ Includes the impact of purchase accounting and significant transaction related costs related to closing the Combination in the 4th quarter 2020 and includes other preliminary estimated amounts, e.g. tax that may differ materially from actual results.

\$ 6,965

2020 Combined Preliminary Estimate Adjusted EBITDA

⁽³⁾ Includes preliminary estimated purchase accounting related amortization



is document contains proprietary information of Viatris Inc. Unauthorized use, duplication, dissemination or disclosure to third parties is strictly prohibited

⁽²⁾ Represents preliminary estimated Upjohn Business adjusted EBITDA for the period from January 1, 2020 through November 15, 2020

⁽i.e., the 2020 period prior to the closing of the Combination).

Full Year 2021 Guidance Items

(Unaudited; in millions)

	GAAP	Non-GAAP
Revenues	\$17,200 - \$17,800	N/A
Net Loss	\$(100) - \$(300)	N/A
Adjusted EBITDA	N/A	\$6,000 - \$6,400
Net Cash provided by Operating Activities	\$2,650 - \$2,800	N/A
Free Cash Flow	N/A	\$2,000 - \$2,300



is document contains proprietary information of Viatris Inc. Unauthorized use, duplication, dissemination or disclosure to third parties is strictly prohibited

Reconciliation of Estimated 2021 GAAP Net Loss to Non-GAAP Adjusted EBITDA

(Unaudited; in millions)

A reconciliation of the estimated 2021 GAAP Net Loss to Non-GAAP Adjusted EBITDA and the items excluded from Adjusted EBITDA is presented below.

Estimated GAAP Net Loss Adjusted EBITDA	\$(100) - (300) \$6,000 - 6,400	
Difference (at mid-point)	\$	6,400
Estimated Reconciling Items:		
Depreciation and Amortization		3,100
Amortization of the Inventory Fair Value Adjustment from the		
Combination		1,200
Restructuring and Acquisition Related Costs		1,000
Interest Expense		700
Other Items including tax expense, net		400
Total	\$	6,400

Reconciliation of Estimated 2021 GAAP Net Cash Provided by Operating Activities to Free Cash Flow

(Unaudited; in millions)

A reconciliation of the estimated 2021 GAAP Net Cash provided by Operating Activities to Free Cash Flow is presented below.

Estimated GAAP Net Cash provided by Operating Activities \$2,650 - 2,800

Less: Capital Expenditures \$(500) - \$(650)

Free Cash Flow \$2,000 - 2,300



This document contains proprietary information of Viatris Inc. Unauthorized use, duplication, dissemination or disclosure to third parties is strictly prohibite.

Key metrics Utilized for 2021 Guidance

(Unaudited; in millions, except percentages)

	GAAP	Non-GAAP
Gross margin as a % of revenue	31.0 - 33.0%	58.0 - 59.0%
SG&A expenses as a % of revenue	24.0 - 26.0%	20.5 - 21.5%
R&D expenses as a % of revenue	3.8 - 4.0%	3.7 - 3.9%
Net Cash provided by Operating Activities	\$2,650 - \$2,800	N/A
Capital Expenditures	\$500 - \$650	N/A
Effective Tax Rate	12.0 - 16.0%	18.0 - 19.0%
Shares Outstanding	1,209 - 1,213	N/A
Key Exchange R	ates Used for 2021 Guidance	
Australian Dollar (\$ / AUD)	1.37	
British Pound (\$ / GBP)	0.76	
Canadian Dollar (\$ / CAD)	1.31	
China Renminbi (\$ / CNY)	6.69	
Euro (\$ / EUR)	0.84	
Indian Rupee (\$ / INR)	73.76	
Japanese Yen (\$ / JPY)	104.77	
South Korean Won (\$ / KRW)	1,138.64	

2021 Non-GAAP Financial Metrics

The Non-GAAP financial metric Adjusted Gross Margin as a percentage of Revenues excludes the impact of Depreciation and Amortization, the Amortization of the Inventory Fair Value Adjustment from the Combination and certain Restructuring and Acquisition Related Costs when compared to the GAAP Gross Margin as a percentage of Revenues.

The Non-GAAP financial metric Adjusted R&D as a percentage of Revenues excludes the impact of certain Restructuring and Acquisition Related Costs and other items when compared to the GAAP R&D as a percentage of Revenues.

The Non-GAAP financial metric Adjusted SG&A as a percentage of Revenues excludes the impact of certain Restructuring and Acquisition Related Costs and other items when compared to the GAAP SG&A as a percentage of Revenues.

The Non-GAAP financial metric Adjusted Effective Tax Rate percentage the impact of non-GAAP adjustments and other tax related items when compared to the GAAP Effective Tax Rate percentage.



This document contains proprietary information of Viatris Inc. Unauthorized use, duplication, disseminisation or disclosure to third parties is strictly prohibited. in 2004 Viatris Inc. All Diship Descriptor, UNATRIS and the Viatris I can are independent of Mylan Inc. a Viatris commenced.



Viatris Inc. Announces 2021 Financial Guidance and Reaffirms Strategic and Financial Commitments

PITTSBURGH, February 22, 2021 – Viatris Inc. (NASDAQ: VTRS) today announced its 2021 financial guidance and reaffirmed its commitment to rapid de-leveraging, to enhancing and growing free cash flows, particularly following the phasing out of one-time and other stand up costs, to initiating a dividend, and to delivering total shareholder return (TSR).

2021 Financial Guidance

	Range	Midpoint
	(Billions)	(Billions)
Revenue	\$17.2 - \$17.8	\$17.5
Adjusted EBIDTA (1)	\$6.0 - \$6.4	\$6.2
Free Cash Flow (1)	\$2.0 - \$2.3	\$2.15

(1) Non-GAAP financial measures. Please see "Non-GAAP Financial Measures" for additional information.

The 2021 Free Cash Flow guidance includes \$1.5 billion cash cost to achieve synergies and other one-time cash costs.

Viatris CEO Michael Goettler said, "The strategic rationale for creating Viatris is as compelling today as when we announced the transaction to create this new company in July 2019. We launched Viatris with a TSR-focused operating model and a commitment to maintaining a strong balance sheet. As we previously stated, our company's priorities in the first three years as we stand up Viatris will be predominately focused on rebalancing the business, generating strong and growing free cash flows, and rapidly de-leveraging.

"We are confident that our financial guidance for 2021 is the right starting point for Viatris and continue to expect 2021 to be our trough year in terms of revenue, adjusted EBITDA and free cash flow, reflecting a balanced view of both near-term tailwinds and headwinds, particularly given the delay in closing of the combination between Mylan and Pfizer's Upjohn business," Goettler said.

Goettler continued, "Our Global Healthcare Gateway® will fuel our future growth by leveraging our own diverse portfolio and pipeline, as well as those of our current and future partners through our unmatched global infrastructure, and significant scientific, manufacturing and commercial capabilities, all while executing on our mission to empower people worldwide to live healthier at every stage of life. We also look forward to meeting our commitment to provide a longer-term financial outlook in the coming months."



Viatris president Rajiv Malik said, "Since we launched Viatris approximately 90 days ago, we have taken swift and decisive action to rebalance and position our business to succeed and compete in the current environment. This includes our multi-year global restructuring program we expect will accelerate the achievement of our \$1 billion in cost synergies in three years, instead of our initial four-year timeframe, and will position us to continue to optimize our unique platform over the long term. We have made significant progress on this program, including taking steps to optimize our commercial and functional infrastructure, consolidate manufacturing sites and implement centers of excellence to enhance innovation and efficiency. We expect this work will enable us to create a more flexible, efficient Viatris better positioned to achieve our long-term objectives. We are looking forward to maximizing our anticipated new product launches, including biosimilars and complex generics, through our enhanced combined global manufacturing and commercial platforms."

Initiating 2021 Dividend and Reaffirming Capital Allocation Priorities

The Viatris Board has undertaken a comprehensive review of management's operating plan for 2021 and unanimously supports the Company's priorities for the next few years, including its priorities for capital allocation and initiating an annualized dividend of at least 25% of free cash flow for 2021. Based on the mid-point of Viatris' 2021 free cash flow guidance of \$2.15 billion, the Board expects the Company to pay an annualized dividend of approximately \$540 million, or \$0.44 per share, with the expectation to grow the dividend amount thereafter. Due to the timing of the initiation of the dividend we expect to make three payments in 2021 totaling approximately \$400 million. The Company expects the first quarterly dividend of \$0.11 per share to be declared in May 2021 and distributed in June 2021, subject to the Board's first quarter 2021 review.

The Company expanded its commitment to debt paydown and to maintaining its investment grade credit rating, and now expects to repay approximately \$6.5 billion in debt by the end of 2023. In addition, the Company is targeting a long-term leverage ratio of 2.5x, with a range of 2.2x to 2.8x. The Company also continues to be committed not to institute any share repurchase programs until the leverage ratio is at least $\leq 2.5x$.

Viatris chief financial officer Sanjeev Narula said, "Our disciplined approach and financial commitments of de-levering the balance sheet while delivering value to shareholders are paramount to our priorities and operational thesis. This will be supported by our expectation to enhance cash flows and create more financial flexibility. We are confident that 2021 will be our trough year as we have no significant additional near-term product Loss of Exclusivities."



Key Metrics Utilized for 2021 Financial Guidance

Adjusted Gross Margin (1)	58.0% - 59.0%
Adjusted SG&A % of Total Revenue (1)	20.5% - 21.5%
Adjusted R&D % of Total Revenue (1)	3.7% - 3.9%
Net Cash Provided by Operating Activities	\$2.65 - \$2.80 billion
Capital Expenditures	\$0.5 - \$0.65 billion
Adjusted Effective Tax Rate (1)	18.0% - 19.0%
Shares Outstanding	1.209 - 1.213 billion

(1) Non-GAAP financial measures. Please see "Non-GAAP Financial Measures" for additional information.

Key Exchange Rates Used for 2021 Guidance

Australian Dollar (\$ / AUD)	1.37
British Pound (\$ / GBP)	0.76
Canadian Dollar (\$ / CAD)	1.31
China Renminbi (\$ / CNY)	6.69
Euro (\$ / EUR)	0.84
Indian Rupee (\$ / INR)	73.76
Japanese Yen (\$ / JPY)	104.77
South Korean Won (\$ / KRW)	1,138.64

Conference Call

As previously announced, Viatris will host a conference call at 8 a.m. ET today, Feb. 22, 2021, to discuss 2021 financial guidance.

The briefing can be accessed live by calling (855) 493-3607 or (346) 354-0950 for international callers (ID#: 3235536) or at the following address on the company's website: investor.viatris.com. The slide presentation and replay of the webcast also will be available on the website.

Non-GAAP Financial Measures

This press release includes the presentation and discussion of certain financial information that differs from what is reported under accounting principles generally accepted in the United States of America ("U.S. GAAP"). These non-GAAP financial measures, including, but not limited to, adjusted EBITDA, free cash flow, adjusted gross margin, adjusted R&D and as a % of total revenues, adjusted SG&A and as a % of total



revenues, adjusted effective tax rate and long-term leverage ratio target of £ 2.5x, are presented in order to supplement investors' and other readers' understanding and assessment of the financial performance of Viatris. Viatris has provided reconciliations of such non-GAAP financial measures to the most directly comparable U.S. GAAP financial measures. Investors and other readers are encouraged to review the related U.S. GAAP financial measures and the reconciliations of the non-GAAP measures to their most directly comparable U.S. GAAP measures set forth in this press release, and investors and other readers should consider non-GAAP measures only as supplements to, not as substitutes for or as superior measures to, the measures of financial performance prepared in accordance with U.S. GAAP.

The stated forward-looking non-GAAP financial measure of Viatris targeting a long-term leverage ratio of 2.5x, with a range of 2.2x to 2.8x, is based on the ratio of (i) targeted long-term average debt and (ii) targeted long-term Credit Agreement Adjusted EBITDA. However, Viatris has not quantified future amounts to develop this target but has stated its goal to manage long-term average debt and adjusted EBITDA over time in order to generally maintain or reach the target. This target does not reflect company guidance. For the quarter ended September 30, 2020, Mylan's Credit Agreement Adjusted EBITDA was based on the sum of (i) Mylan's adjusted EBITDA for the quarters ended December 31, 2019, March 31, 2020, June 30, 2020 and September 30, 2020 and (ii) certain adjustments permitted to be included in Credit Agreement Adjusted EBITDA as of September 30, 2020 pursuant to the revolving credit facility dated as of July 27, 2018 (as amended, supplemented or otherwise modified from time to time), among Mylan Inc., as borrower, the Company, as guarantor, certain affiliates and subsidiaries of the Company from time to time party thereto as guarantors, each lender from time to time party thereto and Bank of America, N.A., as administrative agent (the "Credit Agreement"). Viatris is party to a credit agreement, dated June 16, 2020, by and among Viatris, certain lenders and issuing banks from time-to-time party thereto and Bank of America, N.A., as administrative agent, that going forward will permit similar adjustments as the Credit Agreement to be included in Credit Agreement Adjusted EBITDA for Viatris. For the quarter ended September 30, 2020, Mylan N.V. ("Mylan") calculated adjusted EBITDA as U.S. GAAP net earnings (loss) adjusted for clean energy investments pre-tax loss, income tax (benefit) provision, interest expense and depreciation and amortization (to get to EBITDA) and further adjusted for share-based compensation expense, litigation settlements and other contingencies, net and restructuring, acquisition related and other special items to get to adjusted EBITDA. Mylan was the accounting acquiror in the transaction pursuant to which Mylan combined with Pfizer Inc.'s Upjohn business (the "Upjohn Business") in a Reverse Morris Trust transaction (the "Combination") and therefore the historical financial statements of Mylan for periods prior to the Combination are considered to be the historical financial statements of Viatris, However, future non-GAAP financial measures used by Viatris may not be directly comparable to the historical Mylan non-GAAP financial measures set forth above.



Full Year 2021 Guidance Items (Unaudited; in millions)

	GAAP	Non-GAAP
Revenue	\$17,200 - \$17,800	N/A
Net Loss	\$(100) - \$(300)	N/A
Adjusted EBIDTA	N/A	\$6,000 - \$6,400
Net Cash provided by Operating Activities	\$2,650 - \$2,800	N/A
Free Cash Flow	N/A	\$2,000 - \$2,300

Reconciliation of Estimated 2021 GAAP Net Loss to Non-GAAP Adjusted EBITDA (Unaudited; in millions)

A reconciliation of the estimated 2021 GAAP Net Loss to Non-GAAP Adjusted EBITDA and the items excluded from Adjusted EBITDA is presented below.

Estimated GAAP Net Loss	\$(100) - \$(300)
Adjusted EBIDTA	\$6,000 - \$6,400
Difference at Mid-Point	\$6,400
Estimated Reconciling Items:	
Depreciation and Amortization	\$3,100
Amortization of the Inventory Fair Value Adjustment from the Combination	\$1,200
Restructuring and Acquisition Related Costs	\$1,000
Interest Expense	\$700
Other Items included tax expense, net	\$400
Total	\$6,400



Reconciliation of Estimated 2021 GAAP Net Cash Provided by Operating Activities to Free Cash Flow (Unaudited, in millions)

A reconciliation of the estimated 2021 GAAP Net Cash provided by Operating Activities to Free Cash Flow is presented below.

Estimated GAAP Net Cash provided by Operating Activities	\$2,650 - \$2,800
Less; Capital Expenditures	\$ (500) - \$(650)
Free Cash Flow	\$2,000 - \$2,300

Key Metrics Utilized for 2021 Guidance (Unaudited; in millions, except percentages)

	GAAP	Non-GAAP
Gross margin as a % of revenue	31.0 - 33.0%	58.0 - 59.0%
SG&A expenses as a % of revenue	24.0 - 26.0%	20.5 - 21.5%
R&D expenses as a % of revenue	3.8 - 4.0%	3.7 - 3.9%
Net Cash provided by Operating Activities	\$2,650 - \$2,800	N/A
Capital Expenditures	\$500 - \$650	N/A
Effective Tax Rate	12.0 - 16.0%	18.0 - 19.0%
Shares Outstanding	1,209 - 1,213	N/A

2021 Non-GAAP Financial Metrics

The Non-GAAP financial metric Adjusted Gross Margin as a percentage of Revenues excludes the impact of Depreciation and Amortization, the Amortization of the Inventory Fair Value Adjustment from the Combination and certain Restructuring and Acquisition Related Costs when compared to the GAAP Gross Margin as a percentage of Revenues.

The Non-GAAP financial metric Adjusted R&D as a percentage of Revenues excludes the impact of certain Restructuring and Acquisition Related Costs and other items when compared to the GAAP R&D as a percentage of Revenues.



The Non-GAAP financial metric Adjusted SG&A as a percentage of Revenues excludes the impact of certain Restructuring and Acquisition Related Costs and other items when compared to the GAAP SG&A as a percentage of Revenues.

The Non-GAAP financial metric Adjusted Effective Tax Rate percentage the impact of non-GAAP adjustments and other tax related items when compared to the GAAP Effective Tax Rate percentage.

About Viatris

Viatris Inc. (NASDAQ: VTRS) is a new kind of healthcare company, empowering people worldwide to live healthier at every stage of life. We provide access to medicines, advance sustainable operations, develop innovative solutions and leverage our collective expertise to connect more people to more products and services through our one-of-a-kind Global Healthcare Gateway®. Formed in November 2020 through the combination of Mylan and Pfizer's Upjohn business, Viatris brings together scientific, manufacturing and distribution expertise with proven regulatory, medical and commercial capabilities to deliver high-quality medicines to patients in more than 165 countries and territories. Viatris' portfolio comprises more than 1,400 approved molecules across a wide range of therapeutic areas, spanning both non-communicable and infectious diseases, including globally recognized brands, complex generic and branded medicines, a growing portfolio of biosimilars and a variety of over-the-counter consumer products. With a global workforce of approximately 45,000, Viatris is headquartered in the U.S., with global centers in Pittsburgh, Shanghai and Hyderabad, India. Learn more at viatris.com and investor.viatris.com, and connect with us on Twitter at @ViatrisInc, LinkedIn and YouTube.

Forward-Looking Statements

This release contains "forward-looking statements." These statements are made pursuant to the safe harbor provisions of the Private Securities Litigation Reform Act of 1995. Such forward-looking statements may include, without limitation, statements with respect to 2021 financial guidance, rapid de-leveraging, debt repayments, long-term leverage ratio target and ranges, enhancement and growth of free cash flows, initiating a dividend and the expected dividend amounts, delivering total shareholder return (TSR), maintaining a strong balance sheet, rebalancing the business, 2021 being a trough year in terms of revenue, adjusted EBITDA and free cash flow, tailwinds and headwinds, our Global Healthcare Gateway® fueling our future growth, executing on our mission to empower people worldwide to live healthier at every stage of life, meeting our commitment to provide a longer-term



financial outlook in the coming months, positioning our business to succeed and compete in the current environment, maintaining investment grade credit rating, not instituting any share repurchase programs until the leverage ratio is at less than 2.5x, financial flexibility, delivering value to shareholders being paramount to our priorities and operational thesis, the benefits and synergies of the Combination or our global restructuring program, future opportunities for the Company and its products and any other statements regarding the Company's future operations, financial or operating results, capital allocation, anticipated business levels, planned activities, anticipated growth, market opportunities, strategies, competitions, and other expectations and targets for future periods. Forward-looking statements may often be identified by the use of words such as "will", "may" "could", "should", "would", "project", "believe", "anticipate", "expect", "plan", "estimate", "forecast", "potential", "pipeline", "intend", "continue", "target", "seek" and variations of these words or comparable words. Because forward-looking statements inherently involve risks and uncertainties, actual future results may differ materially from those expressed or implied by such forward-looking statements. Factors that could cause or contribute to such differences include, but are not limited to: the integration of Mylan and the Upjohn Business or the implementation of the Company's global restructuring program being more difficult, time consuming or costly than expected; the possibility that the Company may be unable to achieve expected benefits, synergies and operating efficiencies in connection with the Combination or its global restructuring program within the expected timeframe or at all or to successfully integrate Mylan and the Upjohn Business or implement its global restructuring program; operational or financial difficulties or losses associated with the Company's reliance on agreements with Pfizer in connection with the Combination, including with respect to transition services; the possibility that the Company may be unable to achieve all intended benefits of its strategic initiatives; the potential impact of public health outbreaks, epidemics and pandemics, including the ongoing challenges and uncertainties posed by the COVID-19 pandemic; the Company's failure to achieve expected or targeted future financial and operating performance and results; actions and decisions of healthcare and pharmaceutical regulators; changes in relevant laws and regulations, including but not limited to changes in tax, healthcare and pharmaceutical laws and regulations globally; the ability to attract and retain key personnel; the Company's liquidity, capital resources and ability to obtain financing; any regulatory, legal or other impediments to the Company's ability to bring new products to market, including but not limited to "at-risk launches"; success of clinical trials and the Company's or its partners' ability to execute on new product opportunities and develop, manufacture and commercialize products; any changes in or difficulties with the Company's manufacturing facilities, including with respect to inspections, remediation and restructuring activities, supply chain or inventory or the ability to meet anticipated demand; the scope, timing and outcome of any ongoing legal proceedings, including government inquiries or investigations, and the impact of any such proceedings on the Company, any significant breach of data security or data privacy or disruptions to our information technology systems; risks associated with having significant operations globally; the ability to protect intellectual property and preserve intellectual property rights; changes in third-party relationships; the effect of



any changes in the Company's or its partners' customer and supplier relationships and customer purchasing patterns, including customer loss and business disruption being greater than expected following the Combination; the impacts of competition, including decreases in sales or revenues as a result of the loss of market exclusivity for certain products; changes in the economic and financial conditions of the Company or its partners; uncertainties regarding future demand, pricing and reimbursement for the Company's products; uncertainties and matters beyond the control of management, including but not limited to general political and economic conditions and global exchange rates; and inherent uncertainties involved in the estimates and judgments used in the preparation of financial statements, and the providing of estimates of financial measures, in accordance U.S. GAAP and related standards or on an adjusted basis. For more detailed information on the risks and uncertainties associated with Viatris, see the risks described in the final information statement, dated August 6, 2020, which is attached as Exhibit 99.1 to Upjohn's Current Report on Form 8-K filed on August 6, 2020. You can access this and Viatris' filings with the SEC through the SEC website at www.sec.gov or through our website and Viatris strongly encourages you to do so. Viatris routinely posts information that may be important to investors on our website at investor-viatris.com, and we use this website address as a means of disclosing material information to the public in a broad, non-exclusionary manner for purposes of the SEC's Regulation Fair Disclosure (Reg FD). The contents of our website are not incorporated into this release. Viatris undertakes no obligation to update any statements herein for revisions or changes after the date of this release other than as required by law.

Contacts:

Media: +1.724.514.1968 Communications@viatris.com

Jennifer Mauer Head of Global Communications and Corporate Brand Jennifer.Mauer@viatris.com

Investors: +1.724.514.1813 InvestorRelations@viatris.com

Bill Szablewski Head of Capital Markets <u>William.Szablewski@viatris.com</u>



Melissa Trombetta Head of Investor Relations Melissa.Trombetta@viatris.com

###